

ITA81-GM-20C-EL | DATASHEET

Area scan camera 8.1MP, Sony IMX546, CMOS Global shutter, 2/3", Mono, 1 GigE, POE, C mount, with integrated liquid lens controller

KEY ADVANTAGES

EASY INSTALLATION

TOP QUALITY SERVICE 5 years warranty. HIGH ROBUSTNESS

MAXIMUM CONNECTIVITY

by Opto Engineering®.

Isolated PoE supply, broad range of I/Os.

HIGH PROCESSING CAPABILITY Large on-board image buffer, large FPGA. EXCELLENT QUALITY/PRICE RATIO

Cameras designed and manufactured in Italy by Opto Engineering.

Aluminum body & steel lens mount, shock & vibration certified, wide tem-

The ITALA-G.EL series is a series of GigE Vision industrial cam-

eras with integrated liquid lens control designed and built in Italy

Built-in liquid lens control: no external driver needed.

MADE IN ITALY

perature range.





GEN**<i>**CAM



WINDOWS

LINUX





KEY FEATURES 1 GIGE 12-24 VOLT POWER OVER 12-BIT DEPTH BURST FAST δυδι **SEOUENCER ETHERNET** TRIGGER **EXPOSURE** MODE uпп SCHEDULED **REGION OF** BINNING CHUNK DATA LIOUID LENS ΟΡΤΟ ENCODER API C ACTION **INTEREST** AND **CONTROLLER ISOLATED I/O** COMMAND DECIMATION P

All product specifications and data are subject to change without notice to improve reliability, functionality, design or other. Photos and pictures are for illustration purposes only. Data are reported by design, actual lens performance may vary due to manufacturing tolerances.

API C#

API Python

PRECISION

TIME

PROTOCOL

API C++

ITA81-GM-20C-EL | DATASHEET



SPECIFICATIONS

Sensor Specification

Megapixel		8.1	
Resolution		2856 x 2848	
Sensor format		2/3"	
Sensor diagonal	(mm)	11.1	
Pixel size	(µm)	2.74	
Sensor model		IMX546	
Sensor type		CMOS	
Shutter		Global	
Chroma		Mono	

Connectivity RJ45 Data connector Data interface 1 GigE I/O connector 12-pin Hirose 2x opto-isolated input I/O interface 1x opto-isolated output Serial interface no Liquid lens controller yes (EL-3-10, EL-16-40) Enconder interface yes, incremental Power supply (V) 12-24, PoE (IEEE 802.3af class 2) Max power consumption² (W) 5.2

Filter		AR glass
Frame rate ¹	(fps)	14.4
Frame rate burst	(fps)	25.6
Exposure time		2.47 µs - 10 s
ADC resolution	(bit)	10/12
Dynamic range	(dB)	69.7
Gain range	(dB)	0-48
SNR	(dB)	39.7017074032093
Image buffer	(MB)	384
Image processing		Binning, decimation, ROI, gamma, black level, LUT, defective pixel correction
Pixel formats		Mono 8/ 10p/ 10Packed/ 12p/12Packed
Chunk data		yes
User sets		3
Timers/Counters		2/4
Synchronization		Free run, software trigger, hardware trigger, PTP (IEEE 1588)

Compliance

Standards		GigE Vision 2.2, GenICam, GenTL		
Client software		ITALA View or other GigE Vision 2.x software		
Operating systems		64-bit Windows 10/11		
		Ubuntu 18.04/20.04/22.04		
Shock and vibration		EN 60068-2-27		
		EN 60068-2-6		
		EN 60068-2-64		
Warranty	(years)	5		

Mechanical Specifications

Mount		C
Dimensions	(mm)	40.5 x 40.5 x 51.2
Clamping system		16x M3 threaded holes (on all sides)
Mass	(g)	142

Environment

Camera Specification

Operating temperature ³	(°C)	-25 - +65
Storage temperature ⁴	(°C)	-10 - +60
Operating relative humidity	(%)	20-80, non condensing
IP rating		IP30

¹ Color-model's fps are calculated using BayerRG8 pixel format

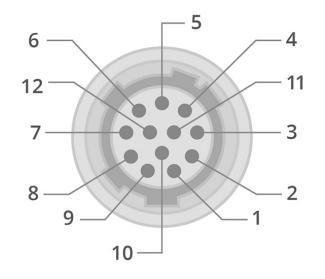
² Measured with 24V power supply and liquid lens connected to the camera

³ Case temperature, measured on the front part of the camera body ⁴ Ambient temperature

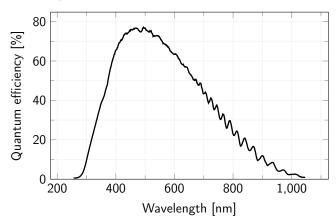
All product specifications and data are subject to change without notice to improve reliability, functionality, design or other. Photos and pictures are for illustration purposes only. Data are reported by design, actual lens performance may vary due to manufacturing tolerances.



HIROSE PINOUT



SENSOR QUANTUM EFFICIENCY



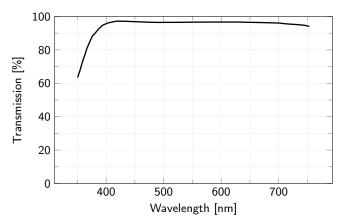
RECOMMENDED ACCESSORIES

Opto-Engineering[®] suggests the following accessories to power the camera:

- **RT-A72-0418-05**, Ethernet cable, CAT6A, industrial level, high flexible cable with screw, 5 m
- **RT-A65-7105-05**, I/O cable, side 1 HIROSE 12 pin, side 2 cable end, 5 m
- **RT-POE15M-1AFE-R**, 15.4W Single Port Power-over-Ethernet IEEE802.3af Power Injector

Pin	Signal	
1	GND	
2	+VIN	
3	Lens -	
4	Opto IN 0	
5	Lens +	
6	Opto OUT 0	
7	Opto REF GND	
8	Lens SCL	
9	Lens SDA	
10	Opto REF V+	
11	Opto IN 1	
12	Lens +3.3V	

FILTERS TRANSMISSION



COMPATIBLE PRODUCTS

Full list of compatible products available here.



A wide selection of innovative machine vision components.

All product specifications and data are subject to change without notice to improve reliability, functionality, design or other. Photos and pictures are for illustration purposes only. Data are reported by design, actual lens performance may vary due to manufacturing tolerances.