

ITA51-GC-20C-EL | DATASHEET

Area scan camera 5.1MP, Sony IMX547, CMOS Global shutter, 1/1.8", Color, 1 GigE, POE, C mount, with integrated liquid lens controller

KEY ADVANTAGES

EASY INSTALLATION

TOP QUALITY SERVICE 5 years warranty. **HIGH ROBUSTNESS**

MAXIMUM CONNECTIVITY

by Opto Engineering®.

Isolated PoE supply, broad range of I/Os.

HIGH PROCESSING CAPABILITY Large on-board image buffer, large FPGA. **EXCELLENT QUALITY/PRICE RATIO**

Cameras designed and manufactured in Italy by Opto Engineering.

Aluminum body & steel lens mount, shock & vibration certified, wide tem-

The ITALA-G.EL series is a series of GigE Vision industrial cam-

eras with integrated liquid lens control designed and built in Italy

Built-in liquid lens control: no external driver needed.

MADE IN ITALY

perature range.





GEN**(i)**CAM







KEY FEATURES

1 GIGE 12-24 VOLT POWER OVER 12-BIT DEPTH BURST FAST δυδι **SEOUENCER ETHERNET** TRIGGER **EXPOSURE** MODE **REGION OF** BINNING CHUNK DATA AUTO WHITE LIOUID LENS ΟΡΤΟ COLOR **INTEREST** AND BALANCE **CORRECTION CONTROLLER ISOLATED I/O** DECIMATION MATRIX



PRECISION TIME PROTOCOL

SCHEDULED ACTION COMMAND



API C

API C++

API C#

API Python





WINDOWS LINUX

ллл пппп

ENCODER

All product specifications and data are subject to change without notice to improve reliability, functionality, design or other. Photos and pictures are for illustration purposes only. Data are reported by design, actual lens performance may vary due to manufacturing tolerances.

ITA51-GC-20C-EL | DATASHEET



SPECIFICATIONS

Sensor	Specification
Magani	val

Megapixel		5.1	
Resolution		2472 x 2064	
Sensor format		1/1.8"	
Sensor diagonal	(mm)	8.8	
Pixel size	(µm)	2.74	
Sensor model		IMX547	
Sensor type		CMOS	
Shutter		Global	
Chroma		Color	

Connectivity		
Data connector		RJ45
Data interface		1 GigE
I/O connector		12-pin Hirose
I/O interface		2x opto-isolated input 1x opto-isolated output
Serial interface		no
Liquid lens controller		yes (EL-3-10, EL-16-40)
Enconder interface		yes, incremental
Power supply	(V)	12-24, PoE (IEEE 802.3af class 2)
Max power consumption ²	(W)	5.2

Filter		IR cut
Frame rate ¹	(fps)	23.0
Frame rate burst	(fps)	39.5
Exposure time		2.47 µs - 10 s
ADC resolution	(bit)	10/12
Dynamic range	(dB)	69.7
Gain range	(dB)	0-48
SNR	(dB)	39.8526977543304
Image buffer	(MB)	384
Image processing		Binning, decimation, ROI, gamma, black level, LUT, defective pixel correction, white balance, color corection matrix
Pixel formats		Mono 8/10/12, RGB8, Bayer GR 8/10p/10Packed/12p/12Packed, YUV 422Packed
Chunk data		yes
User sets		3
Timers/Counters		2/4
Synchronization		Free run, software trigger, hardware trigger, PTP (IEEE 1588)

Compliance

Standards		GigE Vision 2.2, GenlCam, GenTL		
Client software		ITALA View or other GigE Vision 2.x software		
Operating systems		64-bit Windows 10/11		
		Ubuntu 18.04/20.04/22.04		
Shock and vibration		EN 60068-2-27		
		EN 60068-2-6		
		EN 60068-2-64		
Warranty	(years)	5		

Mechanical Specifications

Mount		C
Dimensions	(mm)	40.5 x 40.5 x 51.2
Clamping system		16x M3 threaded holes (on all sides)
Mass	(g)	142

Environment

Camera Specification

Operating temperature ³	(°C)	-25 - +65
Storage temperature ⁴	(°C)	-10 - +60
Operating relative humidity	(%)	20-80, non condensing
IP rating		IP30

¹ Color-model's fps are calculated using BayerRG8 pixel format

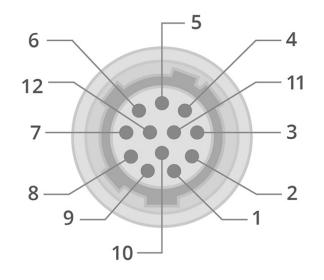
² Measured with 24V power supply and liquid lens connected to the camera

³ Case temperature, measured on the front part of the camera body ⁴ Ambient temperature

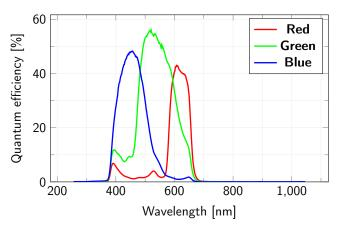
All product specifications and data are subject to change without notice to improve reliability, functionality, design or other. Photos and pictures are for illustration purposes only. Data are reported by design, actual lens performance may vary due to manufacturing tolerances.



HIROSE PINOUT



SENSOR QUANTUM EFFICIENCY



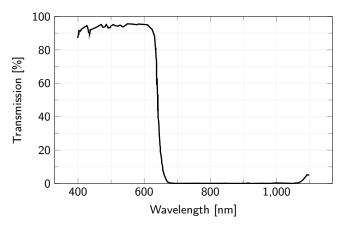
RECOMMENDED ACCESSORIES

Opto-Engineering[®] suggests the following accessories to power the camera:

- **RT-A72-0418-05**, Ethernet cable, CAT6A, industrial level, high flexible cable with screw, 5 m
- **RT-A65-7105-05**, I/O cable, side 1 HIROSE 12 pin, side 2 cable end, 5 m
- **RT-POE15M-1AFE-R**, 15.4W Single Port Power-over-Ethernet IEEE802.3af Power Injector

Pin	Signal		
1	GND		
2	+VIN		
3	Lens -		
4	Opto IN 0		
5	Lens +		
6	Opto OUT 0		
7	Opto REF GND		
8	Lens SCL		
9	Lens SDA		
10	Opto REF V+		
11	Opto IN 1		
12	Lens +3.3V		

FILTERS TRANSMISSION



COMPATIBLE PRODUCTS

Full list of compatible products available here.



A wide selection of innovative machine vision components.

All product specifications and data are subject to change without notice to improve reliability, functionality, design or other. Photos and pictures are for illustration purposes only. Data are reported by design, actual lens performance may vary due to manufacturing tolerances.