

# ITA50-GC-10C-PL | DATASHEET

## Area scan camera 5MP, Sony IMX264, CMOS Global shutter, 2/3", Polar Color, 1 GigE, POE, C mount











#### **KEY ADVANTAGES**

#### **MADE IN ITALY**

Cameras designed and manufactured in Italy by Opto Engineering.

#### **TOP QUALITY SERVICE**

5 years warranty.

#### **HIGH ROBUSTNESS**

Aluminum body & steel lens mount, shock & vibration certified, wide temperature range.

#### **MAXIMUM CONNECTIVITY**

Isolated PoE supply, broad range of I/Os, serial communication.

#### **HIGH PROCESSING CAPABILITY**

Large on-board image buffer, large FPGA.

#### **EXCELLENT QUALITY/PRICE RATIO**

**The ITALA-G series** is a series of GigE Vision industrial cameras designed and manufactured in Italy by Opto Engineering®.

#### **KEY FEATURES**





CEFE UK NOHS REACH















**POLARIZED SENSOR** 

1 GIGE

12-24 VOLT POWER OVER 12-BIT DEPTH **ETHERNET** 

RURST

FAST **TRIGGER** MODE

**DUAL EXPOSURE** 

**SEQUENCER** 



















**PRECISION** TIME PROTOCOL

**SCHEDULED ACTION** COMMAND

**REGION OF INTEREST** 

BINNING

AND

**DECIMATION** 

**CHUNK DATA AUTO WHITE** 

**OPTO BALANCE ISOLATED I/O** 

**ENCODER DUAL SERIAL INTERFACE** 















**WINDOWS** 

LINUX

**MODBUS** 

API C

API C++

API C



## **SPECIFICATIONS**

C	sor	C	-: ::	 •

Megapixel		5	
Resolution		2464 x 2056	
Sensor format		2/3"	
Sensor diagonal	(mm)	11.0	
Pixel size	(µm)	3.45	
Sensor model		IMX264	
Sensor type		CMOS	
Shutter		Global	
Chroma		Polar Color	

## Connectivity

Data connector		RJ45
Data interface		1 GigE
I/O connector		12-pin Hirose
I/O interface		2x opto-isolated input 4x opto-isolated output
Serial interface		RS232, RS485
Liquid lens controller		no
Enconder interface		yes, incremental
Power supply	(V)	12-24, PoE (IEEE 802.3af class 2)
Max power consumption <sup>2</sup>	(W)	3.6

## **Camera Specification**

Filter		IR cut
Frame rate <sup>1</sup>	(fps)	23.2
Frame rate burst	(fps)	31.7
Exposure time		1.51 µs - 10 s
ADC resolution	(bit)	10/12
Dynamic range	(dB)	69.8
Gain range	(dB)	0-48
SNR	(dB)	39.3971185814095
Image buffer	(MB)	384
Image processing		Binning, decimation, ROI, gamma, black level, LUT, defective pixel correction, white balance
Pixel formats		Mono 8/10/12, Bayer GR 8/10p/10Packed/12p/12Packed
Chunk data		yes
User sets		3
Timers/Counters		2/4
Synchronization		Free run, software trigger, hardware trigger, PTP (IEEE 1588)

## **Compliance**

Standards		GigE Vision 2.2, GenlCam, GenTL		
Client software		ITALA View or other GigE Vision 2.x software		
Operating systems		64-bit Windows 10/11		
Operating systems		Ubuntu 18.04/20.04/22.04		
		EN 60068-2-27		
Shock and vibration		EN 60068-2-6		
		EN 60068-2-64		
Warranty	(years)	5		

## **Mechanical Specifications**

Mount		C
Dimensions	(mm)	40.5 x 40.5 x 51.2
Clamping system		16x M3 threaded holes (on all sides)
Mass	(g)	142

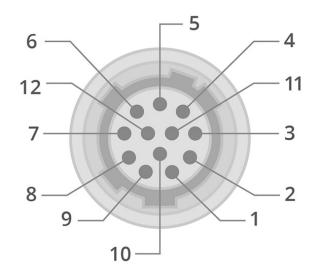
## **Environment**

Operating temperature <sup>3</sup>	(°C)	-25 - +65
Storage temperature <sup>4</sup>	(°C)	-10 - +60
Operating relative humidity	(%)	20-80, non condensing
IP rating		IP30

- <sup>1</sup> Color-model's fps are calculated using BayerRG8 pixel format
- <sup>2</sup> Measured with 24V power supply
- <sup>3</sup> Case temperature, measured on the front part of the camera body
- <sup>4</sup> Ambient temperature

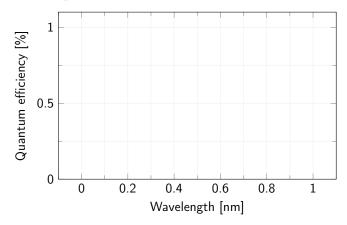


## **HIROSE PINOUT**

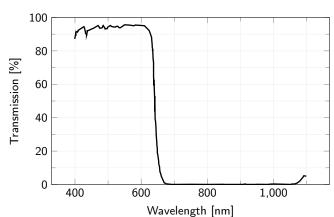


Pin	Signal
1	GND
2	+VIN
3	Opto OUT 3
4	Opto IN 0
5	Opto OUT 2
6	Opto OUT 0
7	Opto REF GND
8	RS232 RX
9	RS232 TX
10	Opto REF V+
11	Opto IN 1
12	Opto OUT 1

## **SENSOR QUANTUM EFFICIENCY**



## **FILTERS TRANSMISSION**



#### **RECOMMENDED ACCESSORIES**

Opto-Engineering® suggests the following accessories to power the camera:

- **CBETH003**, Ethernet cable, CAT6, industrial level,high flexible cable with screw, 5 m
- **CBGPIO001**, I/O cable, side 1 HIROSE 12 pin, side 2 cable end, 3 m
- **RT-POE15M-1AFE-R**, 15.4W Single Port Power-over-Ethernet IEEE802.3af Power Injector

#### **COMPATIBLE PRODUCTS**

Full list of compatible products available here.



A wide selection of innovative machine vision components.